
### Chronos

Optimize workflow and grow your practice with guided binocular refraction.





# Ineed to optimize workflow and increase patient convenience.



## Increase patient convenience, optimize workflow and grow your practice - without compromise.

Chronos offers binocular autorefraction, keratometry measurements and visual acuity with subjective testing. Chronos is a single space-saving instrument that optimizes your workflow.



### **DELEGATE**

• SightPilot™ is a guided refraction system that simplifies the exam and facilitates delegation.



### **GROW**

• Chronos offers the versatility critical for growing your practice.



### **SAVE SPACE**

- Chronos combines binocular autorefraction and keratometry measurements with binocular subjective testing and visual acuity in a single instrument that occupies minimum space.
- Chronos reduces the number of conventional refraction lanes and additional refractometers needed.



### **SAVE TIME**

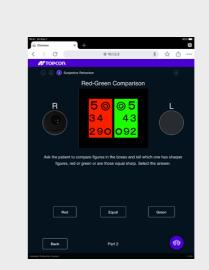
 Chronos saves time by optimizing workflow, eliminating the time taken to clean and move between devices.

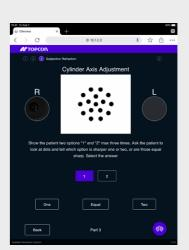
 $<sup>\</sup>hbox{$^{**}$Applicable distance is subject to the device's communication performance and the communication environment.}$ 

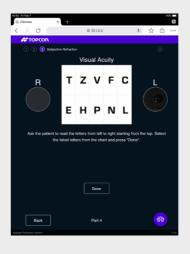


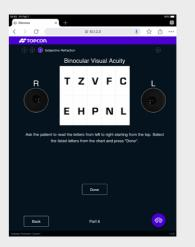
SightPilot™ is optimized for understanding and efficient workflow, facilitating delegation when required.

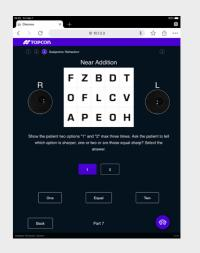
- SightPilot™ simplifies the user interface to provide a step-by-step guide through the refraction process.
- At each step, the operator is given instructions to proceed with the refraction, based on the patient's response.











Chronos combines binocular autorefraction and keratometry measurements with binocular subjective testing and visual acuity in a single instrument that occupies a minimal amount of space and optimizes workflow.



### Chronos Specifications



FEATURE	SPECIFICATION	
Objective measurement		
Refraction measurement range	Spherical refractive power	-25D - +22D <sup>1</sup>
	Cylindrical refractive power	0D10D <sup>1</sup>
	Cylinder axial angle	1° - 180°
Corneal curvature measurement range	Corneal curvature radius	5.00mm - 10.00mm
	Corneal refractive power	67.50D - 33.75D (Conversion value when the corneal refractive ratio is 1.3375)
Minimum measurement unit	Spherical/cylindrical refractive power	0.12D
	Cylinder axial angle	1°
	Corneal curvature radius	0.01mm
	Corneal refractive power	0.12D
Display of measured value	Displayed on the screen of the operation controller	
Minimum measurable pupil diameter	ф2.0mm	
PD measurement range	50mm - 80mm	
Minimum PD measurement unit	0.5mm	
Subjective measurement		
Refraction measurement range	Spherical power/ADD/ Cylindrical power These must meet all the conditions mentioned at the right <sup>4</sup>	-18.00D ≤ Equivalent spherical power ≤ +18.00D ²
		-8.00D ≤ Cylindrical power ≤ 0.00D <sup>3</sup>
	Cylinder axial angle	1° - 180°
	Horizontal prism (One eye movable range)	±15.0 ⊿ <sup>s</sup>
	Vertical prism (One eye movable range)	±2.5 ⊿
Minimum measurement unit	Spherical/ADD refractive power	0.25D
	Cylindrical refractive power	0.25D
	Cylinder axial angle	1°
	Prism refractive power	0.1⊿
Test distance	Far-/Near-point test distance can be set between 25cm and 6.096m	
Visual acuity measurement range <sup>6</sup>	0.05 - 1.6 decimal	
Charts	Visual acuity charts, spherical power correction charts, astigmatism correction charts and binocular function charts	
Background luminance	155±15cd/m <sup>2</sup>	
Display of measured value	Displayed on the screen of the operation controller	
Record of measured value	Printing by thermal printer/external printer, data output	
Measuring head movement	Right-and-left direction	Inside -9.0mm to Outside +12.5mm
	Up-and-down direction	Down 15mm to Up 15mm
	Back-and-forth direction	Forward: 20mm - Backward: 20mm
Measuring head rotary angle	Convergence 17.5° to Divergence 8.5° (Eyeball torsion axis cer	iter)
Power supply	AC100 - 240V 50-60Hz	
Power consumption	160VA	
Dimensions and weight (main unit)	525mm (H) × 722mm (W) × 278mm (D), 31.2kg	
	-	

\*Not all products, services or offers are approved or offered in every market, and products vary from one country to another. Contact your local distributor for country-specific information and availability.

- 1. The dioptric powers are indicated with reference wavelength  $\lambda e = 546.07$  nm
- 1. The conversion value with "VD=12mm" is described here.
  2. The conversion value with TwD=12mm is described here.
  3. The conversion value with the pupil power (VD=-3mm) is described here.
  4. The value described here is the maximum value. The measurement range is smaller according to the test distance setting for executing a test or the setting conditions of VD during measurement.
- 5. The value described here is the maximum value. The measurable range is
- smaller according to the combination of the patient's PD and the test distance.

  6. 0.1 1.6 complies with ISO 10938. ETDRS chart using Landolt Ring
  (visual acuity 0.25 1.6) complies with ANSI Z80.21.

IMPORTANT

Subject to change in design and/or specifications without advanced notice. In order to obtain the best results with this instrument, please be sure to review all user instructions prior to operation. Medical device MDD Class Im. Manufacturer: Topcon Corporation.

### TOPCON CORPORATION

75-1 Hasunuma-cho, Itabashi-ku, Tokyo 174-8580, JAPAN. Phone: +81-(0)3-3558-2522/2502 Fax: +81-(0)3-3965-6898 www.topcon.co.jp

E-mail: thsemea.sales@topcon.com www.topconhealth.eu

### EC REP TOPCON EUROPE MEDICAL B.V.

Essebaan 11, 2908 L.J Capelle a/d JJssel P.O. Box 145, 2900 AC Capelle a/d JJssel THE NETHERLANDS Phone: +31 -(0)10-4585077 Fax: +31 -(0)10-4585045 F-mail: medical@topcon.com ww.topconhealthcare.eu

### TOPCON DANMARK

Praestemarksvej 25, 4000 Roskilde DANMARK DANMARK Phone: +45-46-327500 Fax: +45-46-327555 E-mail: info@topcon.dk www.topconhealthcare.eu

TOPCON HEALTHCARE SOLUTIONS EMEA OY
HQ & PRODUCT DEVELOPMENT
Saaristonkatu 23, 90100 Oulu, FINLAND
Phone: +358-20-734-8190

TOPCON SCANDINAVIA
Neongatan 2, P.O.Box 25, 43151 Mölndal
SWEDEN
Phone: +46-(0)31-7109200 Fax: +46-(0)31-7109249 E-mail: info.hcs.se@topcon.com www.topconhealthcare.eu

### TOPCON ESPAÑA

HEAD OFFICE Frederic Mompou, 4, 08960 Sant Just Desvern Barcelona, SPAIN Phone: +34-93-4734057 Fax: +34-93-4733932 F-mail: medica@topcon.com www.topconhealthcare.eu

### TOPCON ITALY

Viale dell' Industria 60. Viale dell Industria 60, 20037 Paderno Dugnano, (MI) ITALY Phone: +39-02-9186671 Fax: +39-02-91081091 E-mail: info@topcon.com www.topconhealthcare.eu

### TOPCON FRANCE MEDICAL

True des Vergers, Parc Swen, Bâtiment 2, 69760 Limonest, France Phone: +33-(0)4-37 58 19 40 Fax: +33-(0)4-72 23 86 60 E-mail:topconfrance@topcon.com www.topconhealthcare.eu

### TOPCON DEUTSCHLAND MEDICAL

Hanns-Martin-Schleyer Strasse 41, D-47877 Willich, GERMANY Phone: (+49)2154-885-0 Fax: (+49)2154-885-177 E-mail: info@topcon-medical.de www.topconhealthcare.eu

### TOPCON POLSKA SP. Z. O. O.

ul. Warszawska 23, 42-470 Siewierz POLAND Phone: +48-(0)32-670-50-45 Fax: +48-(0)32-671-34-05 E-mail: info@topcon-polska.pl www.topconhealthcare.eu

### CLASS 1 LASER PRODUCT PRODUIT LASER DE CLASSE 1 (CEI60825-1:2007)



42-0001286 Rev\_3 / Distributed in Europe 11.21

TOPCON (GREAT BRITAIN) MEDICAL LIMITED Topcon House, Kennet Side, Bone Lane, Newbury, Berkshire RG14 5PX UNITED KINGDOM Phone: +44-(0)1635-551120
Fax: +44-(0)1635-551170
E-mail: medical.tgbm@topcon.com
www.topconhealthcare.eu

### TOPCON IREL AND MEDICAL

Unit 292, Block G, Blanchardstown, Corporate Park 2 Ballycoolin Dublin 15, D15 DX58, IRELAND Phone: +353-12233280 E-mail: medical.ie@topcon.com www.topconhealthcare.eu

